FOOD®TRAK® Version 5

Food Trak will be upgraded on February 6, 2017, Monday to the version 5.



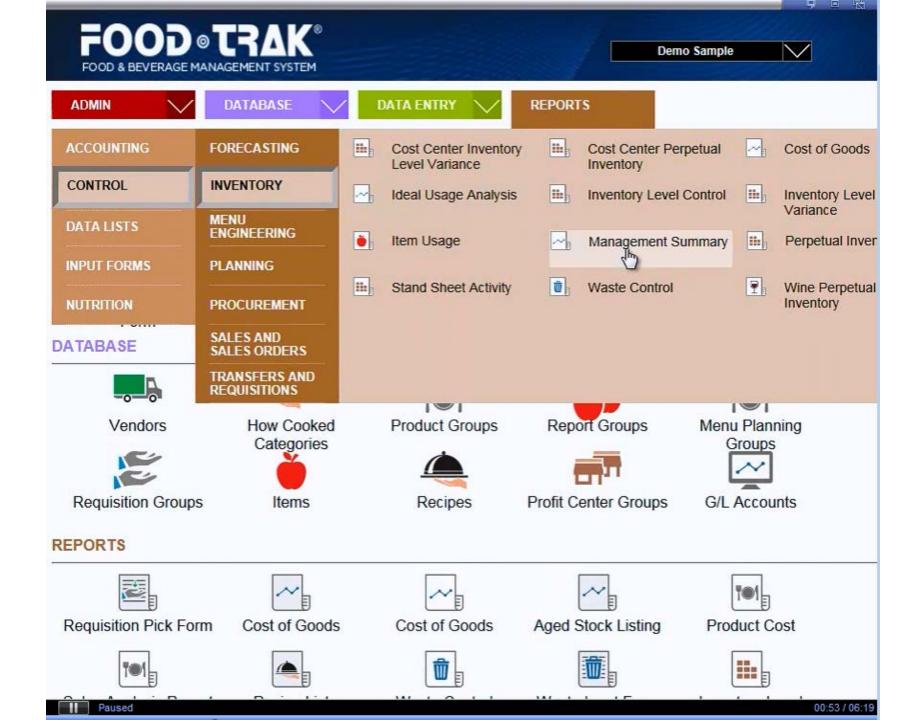
In the Food Trak v. 5, you can easily access to the information throughout the tile based Main Menu. Once you log in, below new looks screen will display.

FOOD & BEVERAGE MAN	TRAK®		Der	mo Sample	8	8	2	Admin
ADMIN V	DATABASE 🗸	DATA ENTRY 🗸	REPORTS					172
[]	[ß	-		-		TRAINING
Shopping List Entry Form	Ð	Accounting Interface	eSysco	Internal Requisition Form			NE	
Form DATABASE	<u></u>	181		101				
Vendors	How Cooked Categories	Product Groups	Report Groups	Menu Planning Groups				WEBSITE
Requisition Groups	Items	Recipes	Profit Center Groups	G/L Accounts			SUPF	PORT CENTER
REPORTS						-		
Requisition Pick Form	Cost of Goods	Cost of Goods	Aged Stock Listing	Product Cost				
Te 1								
Sales Analysis Report	Recipe List	Waste Control	Waste Input Form	Inventory Level Variance				

1



Version 5 has new screen design with animated drop down options.



One of new features is "Displaying Favorites" on your main screen. Upon upgrading v. 5, recently used icons replaced favorites under three different categories, "Data Entry", Database", and "Reports". Your recently access icons will be populated for your start. You can add / remove the icons based on your needs.

TRAK"				Demo Sampa	• •	B	8	Amer
DATABASE 🗸	BATA ENTRY 🗸	REPORTS						
10 × 20 ×		4550						TRAINING
Invoice Entry Form	eSysto	Internal Requisition Form						
101	· E >					-		NEWSLETTER
Product Groups	Requisition Groups		Recipes	Profit Center Groups	GIL Accounts			
								WEBSITE
Cost of Goods	Tel Product Cost	Tel Sales Analysis Report	Recipe List	Waste Control	Inventory Level Variance			
	ACCREMENTION DATABLASE Invoice Entry Form Product Groups	ACCENTISATEM DATABLASE DATA BATTAR Invoice Entry Form eSysco Product Groups Requisition Groups Invoice Entry Form ESysco	ACCENTISATEM DATABLASE DATA ENTIRY REPORTS Invoice Entry Form eSysco Product Groups Requisition Groups Items Items	ACCRENT SYNTEM DATA LANIEY REPORTS Invoice Entry Form eSysco Product Groups Requisition Groups Items Recipes Product Groups Requisition Groups Items Recipes	ACCHENT SYSTEM	ACCRENT SYSTEM TATALASE ACCOUNTS TATALASE ACCOUNT	ACCPENT SYSTEM INVOICE Entry Form ESysco Internal Requisition Form Form Product Groups Requisition Groups Items Items Recipes Profit Center Groups GL Accounts Cost of Goods Product Cost Sales Analysis Report Recipe List Wastle Control Inventory Level	ACCPENT SYSTEM INVOICE Entry Form ESysco Product Groups Requisition Groups Items Cost of Goods Product Cost Sales Analysis Report Recipe Items Item

FOOD & BEVERAGE MAN					My Restaura
ADMIN 🗸	DATABASE	DATA ENTRY 🗸	REPORTS 🗸		
ELEMENTS	G/L Accounts	🍎 Items	Recipe	s sta	Units
GROUPS	Vendors				
Invoice Entry Form	Shopping List Entry Form	Add to Favorites Sales Mix Entry Form	n Inventory Entry Form	Internal Requisition Form	
DATABASE					
and a	00	ĕ			
Profit Center Groups	Location Groups	Items	Recipes		
REPORTS					
					*
Preparation Forecast	Purchase Recap by Profit Center	Price History	Product Cost by Profit Center	Cost of Goods	Bid Price History
1					

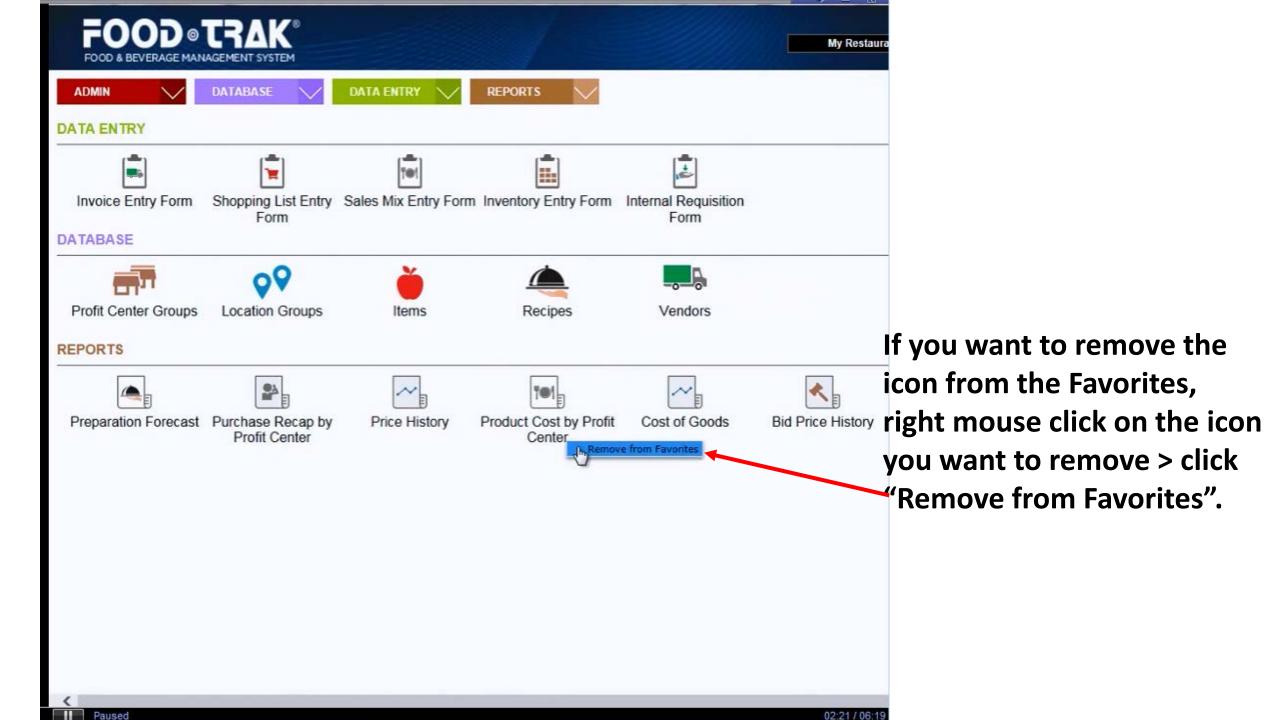
If you want to add more icon under the Favorites, choose the icon from the drop-down box > right mouse click > click "Add to Favorites"


For example, if you want to add "Vendors" icon into Favorites, Click "Admin"> "Elements" > right mouse click onto Vendors" > Click "Add to Favorites".

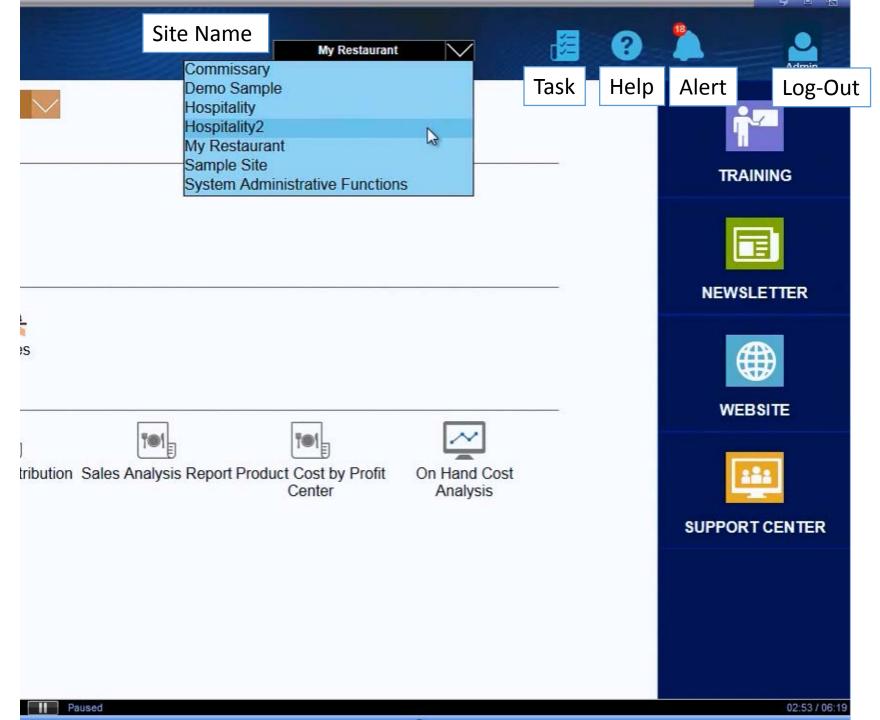
					My Restaur
ADMIN 💙	DATABASE 🗸	DATA ENTRY 💛	REPORTS 🗸		
DATA ENTRY					
Invoice Entry Form	Shopping List Entry Form	Sales Mix Entry Form	Inventory Entry Form	Internal Requisition Form	
Profit Center Groups	QQ Location Groups	Items	Recipes	Vendors	-
Preparation Forecast	Purchase Recap by Profit Center	Price History	Product Cost by Profit Center	Cost of Goods	Bid Price History
< Paused					02:13 / 06:19

After clicking "Add to Favorites",

"Vendors" icon will appear under Database Category.







Some of features replaced with new icons.